An Informational Model as a Guideline to Design Sustainable Green SLA (GSLA)

Iqbal Ahmed

Graduate School of Science and Engineering, Saga University, Japan

Hiroshi Okumura Graduate School of Science and

Engineering, Saga University, Japan

Kohei Arai Graduate School of Science and Engineering, Saga University, Japan

Abstract-Recently, Service Level Agreement (SLA) and green SLA (GSLA) becomes very important for both the service providers/vendors and as well as for the users/customers. There are many ways to inform users/customers about various services with its inherent execution functionalities and even nonfunctional/Quality of Service (QoS) aspects through SLAs. However, these basic SLAs actually do not cover eco-efficient green issues or IT ethics issues for sustainable development. That is why green SLA (GSLA) already came into play for achieving sustainability in the industry. Nevertheless, the current practice of GSLA in the industry do not respect the sustainability at all. GSLA defined as a formal agreement incorporating all the traditional commitments respecting some green computing parameters such as carbon footprint, energy consumption etc. Therefore, there are still gaps for achieving sustainability through existing GSLA. To reach the goal of achieving sustainability and getting more customers, many IT (Information Technology) and ICT (Information and Communication Technology) business are looking for a real GSLA which would meet the ecological, economical and ethical aspects (3Es) of sustainability. This research discovers the missing parameters and introduce new parameters under sustainability hoods. In addition, it defines GSLA of sustainability with new green performance indicators and their measurable units. It also discovers the management complexity of proposed new GSLA through designing a general informational model and identifies various new entities and their effects with other entities under three pillars of sustainability. The ICT engineer could use the informational model as a guideline to design a sustainable GSLA for the industry. Therefore, the proposed model could help different service providers/vendors to define their future business strategies for the upcoming sustainable society.

Keywords—SLA; GSLA; Green Computing; Sustainability; IT ethics; Informational model

I. INTRODUCTION

Nowadays, cloud and grid computing and many data centers acts as most promising service providers. These computing and communication industry provides different services in compare to traditional computing with some scalability benefits. At the same time, cloud services are offered at various levels: Infrastructure, Platform and Software as a Service [1, 2]. At each level, they maintain a SLA with respect to their parties. SLA is defined as a formal document between an IT service provider and one or more customer outlining Service Commitment [3]. The main issue is that most of these traditional/basic SLA actually do not cover ecoefficient green issues. The growth rate of SLA in recent time is increasing as well as the need of GSLA for actual

sustainability achievement in IT industry [4]. Presently, the revolution of ICTs and ITs in daily average life has also resulted in the increase of Green House Gas (GHG), due to continual increase in global "carbon footprint". In 2007, the ICT sector produced as much GHG as the aero industry and is projected to grow rapidly [5, 6]. If ICT has a negative impact on environment, it can be also be used for greening the other human activities (logistic, city, industry etc) in this new society. Indeed, the dimensions of green informatics and green computing contributions are: the reduction of energy consumption, the rise of environmental awareness, the effective communication for environmental issues and the environmental monitoring and surveillance systems, as a means to protect and restore natural ecosystems potential [7]. At the same time, many IT and ICT industries or service providers need to think about their business scope in the light of green perspective to achieve sustainability. However, the IT and ICT sectors mostly concern about energy or power consumption, carbon, recycling and productivity issues under greening computing lens whereas the practicing of sustainability is still far away from reality. In addition, most of the recent IT and ICT industries overlooked many green parameters under sustainability lens due lack of proper guidance to identify new parameters. Therefore, with the increase attention that green informatics and sustainability practice within our society, it is timely to not only conduct SLAs for traditional/basic computing performance metrics or only on energy or carbon footprint issues, but also to relate the effort of conducting green computing with respect to 3Es of (Ecology, Economy and Ethics) sustainability pillars [4]. Therefore, the journey of sustainable GSLA is getting importance in ICT business world. This research digs down for finding more new green performance indicators for developing a new sustainable GSLA under three pillars. In addition, a new GSLA proposed, which covers all the existing green performance indicators as well as some other missing indicators covering three pillars of sustainability. Finally, GSLA research demonstrates the management complexity of interactions between all the performance indicators using an informational model and also tries to analyze all relationships and different level of effects for most of the green parameters to achieve sustainable GSLA.

The rest of the work is organized as follows- the next background section discusses briefly about existing theory and practical works on basic SLA and GSLA's form different service providers. The existing GSLA subsection actually shows currents trends of the industry to practice sustainability under greening lens. The identification of new green indicators section discovers the most important missing performance indicators for future sustainable GSLA under 3Es of sustainability pillars. Moreover, defining new GSLA using informational model section helps the ICT engineers to define and manage future sustainable GSLA with newly identified missing green parameters to respect true sustainability. Finally, the conclusion gives brief discussion about few challenges and future plan of this sustainable GSLA research.

II. BACKGROUND STUDY

The details literature review and analysis are based on existing work in the field of SLA, GSLA, green computing, energy optimization in IT industry, impact of ICT on environment and natural resource, IT ethics issues, IT for Sustainability etc. In the findings, GSLA research divides its work based on basic SLA and then existing GSLA for different types of services from their providers. The rigorous literature review and their details analysis for SLAs found in [4].

A. Basic SLAs

In the findings on existing empirical work, firstly this research splits its outcomes based on basic SLAs for different types of domain from various providers such as Network, Compute, Storage and Multimedia [8]. Most of the performance indicators in basic SLA sections are quantitative parameters and they are simple to evaluate, control and monitor. Thus, it is easy to respect most of the basic performance indicators from both customer and providers side. In addition, there is no eco-efficient green parameters included in basic/traditional SLA parameters.

SLA for Network, Compute, Storage and Multimedia domain:

The basic SLAs for network specifies service level commitments which are applied to measure and evaluate network performance and give proper support for their clients. Usually, from different network service provider, the following performance indicators found in their SLAs are [4]-Network Availability, Delay, Latency, Packet Delivery Ratio, Jitter, Congestion, Flow Completion time, Response time, Bandwidth, Utilization, MTBF (Mean Time Between Failure), MTRS (Mean Time to Restore Services), Solution time, Resolution time, LAN/WAN period of operation, LAN/WAN Service Time, Internet access across Firewall, RAS (Remote access Services). Some indicators like Bandwidth. Utilization. and Congestion are related to link capacity whereas Availability, Delay, Jitter, Response Time etc. associated with time related information for different network service providers.

Most the cloud, grid service companies provides computing service to their consumers. The basic SLA parameter and their measurement unit for computing domains are [4], -: Broad Network Accessibility, Multi-tenancy, Rapid Elasticity, Scalability, Resource Pooling Time, Solution Time, Response Time, Availability (MTBF & MTTR), Capacity, Virtualization, Delay, Resolution Time and Logging & Monitoring. Here, Broad Network Accessibility, Multi-tenancy and Logging & Monitoring are informative indicators presented in their SLAs. The storage domains are typically handled by cloud storage provider. Interestingly, today's cloud storage SLAs just ensure uptime guarantee but not data availability and data protection. In some case, traditional SLAs just mention about data storage security and backup but there is no proper authority or standard to check their commitments. Some common basic SLA performance indicator [4] for storage services are as follows-: Availability, Response Time, Maximum Down Time, Uptime, Failure Frequency, Period of Operation, Service Time, Accessibility, Backup, Physical Storage Backup, Transportation for Backup, Size, Data Accessibility, Security.

Multimedia service domain SLAs are classified into three broad application areas- Audio, Video and Data. It is challenging to monitor and evaluate some qualitative indicator such as *Mean Opinion Score (MOS)* and *Lip Synchronization* for one-way video, conferencing or in videophone. Most of the SLA indicators for multimedia domain for different applications are *Information Loss (PLR), Jitter, One-way Delay, MOS, Lip Synchronization,* and *Security Policy* [4].

B. Existing GSLAs

Currently, several IT and ICT industries, cloud providers provide their GSLAs under green computing practice. Here, recent GSLAs are mainly focused only on energy/ power, carbon footprint, green energy, recycling issues. Additionally, several existing GSLA also demonstrates their productivity issues with necessary monitoring unit. In addition, various research draws attention only on minimizing energy consumption while improving networking performance on wireless connection under green computing hood [9, 10]. All these performance indicators (Table I) help various service providers and consumers either to design or to choose services mainly with respect to energy consumption, renewable energy usages, carbon emission issues and productivity issues in recent time. However, the IT industry needs to find out new parameters/indicators for achieving sustainability as current trends of the society shows that people are much more concerned about sustainability in this scope.

Table I depicts the performance indicators and their unit for different services considering green computing practices. The table has several headings. *Green Computing Domain* mentions the category of green computing practices in IT industry; *Performance Indicator Name* is the notion which used an evaluating, monitoring metric for defining performance in GSLAs, and then their measurable unit as *Unit* column.

 TABLE I.
 PERFORMANCE INDICATOR FOR DIFFERENT SERVICES CONSIDERING EXISTING GSLA [4]

Green Computing Domain	Performance Indicator Name	Unit
	Total Power Consumption	kW-h (Kilowatt- hour)
	PUE (Power Usages Effectiveness)	Number (1.0 to ∞) Or Dimensionless
	DCiE (Data Center Infrastructure Efficience)	% (Percentage)
	CPE (Compute Power Efficiency)	Watts

	SPECPower	Watt	
Energy/	JouleSort	kW/J	
Power	WUE (Water Usages Effectiveness)	Liter/kW-h	
	TDP (Thermal Design Power)	Watts	
	ERF (Energy Reuse Factor)	Number [0 to 1.0]	
	ERE (Energy Reuse Effectiveness)	Number $[0 \text{ to } \infty]$	
	GEC (Green Energy Co-efficient)	Number [0 to 1.0]	
	ITEE (IT Equipment Energy	0/ (Demoente co)	
	Efficiency)	% (Percentage)	
	ITEU (IT Equipment Utilization)	Number	
	HVAC (Heating, Ventilation, Air-	Dimensionless	
	conditioning) Effectiveness	Dimensionless	
	Cooling System Efficiency	kW/ton	
	CUE(Carbon Usages Effectiveness)	KgCO2 per kW-h	
Carbon	DPPE (Data Center Performance Per	Number	
footprint	Energy)	[0 to 1]	
Desculing	e-Wastage Or IT Wastage	Gm (Gram)	
Recycling	Recycling	% (Percentage)	
	DCP (Data Center Productivity)	Not Available	
	DCeP (Data Center Energy	Not Available	
	Productivity)	Not Available	
Productivity	Analysis Tool	Not Known	
Troductivity	EnergyBench	Numeral Rating	
	ScE (Server Compute Efficiency)	% (Percentage)	
Costing		Currency	
Information	Energy/Power Cost	[according to	
momuton		country]	
	SWaP (Space, Wattage and	Not Available	
	Performance)		
Others	Air Management Metric	F (Fahrenheit)	
	UPS System Efficiency	% (Percentage)	

III. IDENTIFICATION OF NEW GREEN INDICATORS

Fig.1 depicts the overall idea to define new sustainable GSLA as well as gives the idea of this research. In current focus, the traditional performance based parameters and few green parameters resides together to provide current GSLA in the industry. In existing GSLAs, most of the performance indicators mainly concentrate on energy consumption issues and productivity concern in cloud and grid computing industry (Table I). In addition, the ICT engineers could easily evaluate and monitor these parameters at hardware level or software level. However, the existing GSLA do not consider recycling, radio wave, toxic material usage, noise, light pollution for sustainable development. Moreover, people's interaction and IT ethics issues, such as user satisfaction, intellectual property right, user reliability, confidentiality etc are also missing in current GSLA. Therefore, the new focus part discovers the concepts of 3Es relationship with current GSLA, which could be used as a guideline for the ICT engineer to design and respect all the parameters of sustainable GSLAs. Next section discusses the proposed new performance indicators of GSLA for achieving sustainability from 3Es perspectives (Ecological, Economical and Ethical).

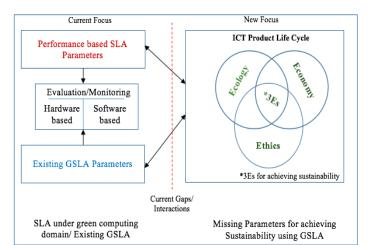


Fig. 1. Overview of GSLA (Green SLA) for achieving Sustainability

A. Ecological Point

Recycling- The recycling of ICT equipment impose into their whole life cycle. This is a very complex indicator and need to be sub divide as reuse, refurbish, sub-cycling and up cycling. According to [8,11], the Recyclability Rate of an equipment ranges from 0 to 1. Again, at each stage of recycling, it needs to be considers the CUE, GEC, Energy *Cost* (Table I) because recyclability includes energy consumption and carbon emission simultaneously. Recycling has direct relationship with eWastage and pollution as it helps to reduce global magnitude of e-waste. On the other hand, if recycling procedure is not well managed then it could pollute air, water and soil. Recycling information should put into new GSLA according to government laws, directives such as Waste Electrical and Electronic Equipment (WEEE) Directive (2012/19/EU) by European Union (EU). There are also some voluntary recycler standards in US like e-Steward and Responsible Recycling (R2) Practices.

Toxic Material Information- Electric and Electronic products contain several toxic materials such as Beryllium, Cadmium, Lead, and Mercury etc. These chemical elements and their compound both cause serious health hazards and also make environment polluted [12, 13]. Beryllium is used in manufacturing computer motherboard and is acutely & chronically toxic to humans mainly affecting their lungs [12]. Cadmium and its compounds is used in some switches, many laptop's batteries and in some older CRTs monitor as phosphor coating. These materials and its compounds are also toxic to human, which affects kidneys in the long run [12]. Lead is usually used for primary electric solder on printed circuit boards. Lead could damage to the nervous system and blood system in human body [12, 13] and also causes severe air pollution. In some switching devices and batteries, mercury could be used which is highly toxic. Mercury has a high level impact on human nervous system [12, 13]. All these toxic material should have a safety limit and needs to be defined or restricted by third party or governing body such as Directive on the Restriction of the Use of Certain Hazardous Substances in Electrical and Electronic Equipment (2002/95/EC) from EU commonly known as RoHS Directive. The information about the usage of these toxic materials in IT and ICT field should be stated clearly for making SLA greener.

Obsolescence Indication- The services, process, product or technology used or produced by a company for profit will become obsolete after certain period. Therefore, it is a matter of urgency in ICT industry to indicate or label product's life time with obsolescence indicators [14] according to product's raw materials scarcity, demands, usages limit etc at different stage of product's life cycle. These indicators should be stated into new GSLA to create awareness for both customer levels and company levels for achieving sustainability. It might be complex to indicate or determine the obsolescence of ICT equipment because it depends on different variables associated with equipment's production cost, raw material scarcity, energy issues and user's interaction. Additionally, Optimum Obsolescence [15] or obsolescence management model [16] might help to decide when a product needs to be reused, recycled or land filled. There is no standard to indicate this parameter in SLAs till now but it might be related with product life cycle costing, recyclability rate indicators as well.

Radio Wave Information- The electromagnetic radiation emitted by electronic equipment in IT industry, is a controversial topic in scientific community. The health effects of radio waves were also studied and most of these studies found that the EMF (electromagnetic field) effects on the human body are not only depends on their field level but on their frequency ranges and energy [8, 11]. All studies claim that the unique non controversial effect of non ionizing EMF is thermal [11]. To avoid this electromagnetic effect, the government of each country defines maximum level of EMF generated by wireless antenna and their maximum Specific Absorption Rate (SAR) value [8]. The EMF levels and safety used following measuring units. Gauss (G), Tesla (T) for EMF values; Gray (Gy) and Sievert (Sv) for measuring radiation effects on human tissues [17]. These radio waves information should state in GSLA according to government's defined level clearly and precisely.

Noise Pollution- The network engineer who works in Data Centre might need guidelines and regulations to control noise pollution in his/her workplace. The noise generated from data center causes hearing loss permanently [18]. OSHA and NIOSH- these two US government agencies look after the limit of noise level in work places. The noise pollution level might be stated on a GSLA using decibel (dB) measuring unit. Moreover, the noise created by ICT equipment such as Ringtone of a cell phone might also responsible for some sort of pollution as it become disturbing and irritating for other peoples. This type of pollution might be subjective and easily prevented by increasing awareness among the cell phone users.

Visual Pollution- The aesthetic aspects of ICT industry, for example- installing an antenna in a beautiful landscape or on a roof top. This could create hypersensitivity affect [8] and these might be very much subjective to human being such as Perception of Affective Quality (PAQ) [19] is an individual's perception of an object's ability to change his/her neurophysiologic states as feeling either good or bad. *Light Pollution-* Computer Screen generates light pollution affecting health [8]. According to American Optometric Association, Computer Vision Syndrome (CVS) causes headache, blur, dry eye, eyestrain, sleep disorder etc [20]. The safe computing practice and awareness might help to decrease CVS. There is still no standard or measurable unit for light pollution level but it should be mentioned in proposed new GSLA. The next Table II demonstrates the new GSLA indicators from ecological point of view and their proposed measurable units.

 TABLE II.
 GSLA PROPOSAL UNDER ECOLOGICAL PILLAR OF SUSTAINABILITY

Performance Indicator Name		Description	Unit
	Reuse	Amount of ICT product reuse/ percentage of ICT equipment	gm (gram) OR %
Recycling	Refurbish	refurbished/ percentage of IT equipment sub cycled or up	(Percentage) OR
Rate (RR)	Recycle	cycling;	RR[0~1] [8]
Toxic material limit/ Toxic material Usage Level		Information about using toxic material in ICT product and their limit level;	Preferred/ Acceptable
Obsolescence Indication Labeling		Indication about the perfect time to change an ICT equipment;	Labeling according to laws
EMF Level/ Radiation Effect Level		Amount of electromagnetic energy radiation; usually the strength is measured by frequency;	T (Tesla) / G (Gauss) OR Sv (Sievert) / Gy (Gray)[17]
Noise Pollution Level		The noise emitted from ICT equipment e.g. Ringtone of Cell phone, noise in data center;	µdB/dB (micro decibels)
Visual Pollution Level		The aesthetic aspect of ICT industry e.g. installing an antenna in a beautiful landscape or roof top;	Subjective OR PAQ [19]
Light Pollution Level		The light pollution generated by ICT equipment e.g. Computer Screen;	Subjective

B. Economical Point

Carbon Taxation- A number of countries has implemented carbon taxes [21] or energy taxes and Cap and Trade System [22] that is very much effective to reduce Green House Gas (GHG) emissions while stimulating technological innovation and economic growth. The taxation may create political or social unrest in some cases; therefore, it may be difficult to impose. In 1990s, a carbon/energy tax was proposed at the EU level but failed due to industrial lobbying but in 2010 the Commission implemented a Pan-European European minimum tax on pollution under the European Union Greenhouse Gas Emissions Trading Scheme (EU ETS) [21] which is quite successful. According to this new plan, 4 to 30 euro would be charged per ton of carbon emission. On the other hand, in US, the Cap and Trade gave more assurance to decline GHG emission and also has some political advantages [22]. Therefore, according to different country's economic, social or political culture, carbon taxation or Cap and Trade policy should need to be established and this information need to put into the new GSLA.

Civil Engineering Cost- The cost of civil engineering includes building cost, antenna setup cost, digging tranches for

cabling etc. The building costing also need to consider designing cost, manufacturing cost, renovation cost and finally dismantling cost of an IT facility or data center. All these costing information should come into proposed new GSLA. The cost of civil engineering is also associated with carbon emission indicators in each step. It is important to note here that; the new green datacenter have an environmental impact in their lifespan. For example, most of the green datacenter uses natural resources (air, water) for cooling purpose but also at the same time it dissipates heat directly to the atmosphere, which might create imbalance in the surrounding eco-system of that datacenter.

Table III showed the economic performance indicators and their measuring unit for evaluating new GSLA.

 TABLE III.
 GSLA PROPOSAL UNDER ECONOMIC PILLAR OF SUSTAINABILITY

Performance Indicator Name		Description	Unit
Carbon Tax		Tax for carbon content on fuel in most case; this should be charged according to government laws;	Currency (dollar)
Civil Engineering Cost		Information about costing related building, antenna installation, digging for cabling etc.;	Currency (dollar)
Cooling Cost		Amount of cooling cost in a data center or percentages of renewable energy usage for cooling;	Currency (dollar)
ICT Product Life Cost	Manufacturing	Considering the whole life cycle of an ICT product and their costing; LCA assessment need to consider	Currency (dollar)
	Purchasing		
	Delivery		
	Operational	here;	
	Dismantling		

Cooling Cost- The cooling system costing information need to be mentioned into the new GSLA. It includes energy (electric power, renewable energy) costing, infrastructure (humidity, temperature monitoring) and transportation costing for cooling the whole site. This indicator might become complicated because of *HVAC*, *Air Management Metric* and *Cooling System Efficiency* indicators in existing GSLA (Table I) and these might need to define newly.

ICT Product Life Cost- ICT product life costing consider the whole life cycle of a product cost including mainly manufacturing from raw materials, purchasing, delivery, operational and dismantling. Operational cost has association with utility cost such as energy and maintenance costing and dismantling cost also has association with recycle or refurbishment costing. Again, the life cycle assessment LCA [23] need to be considered in this parameter. ICT Product life cost indicators, thus become very complex to assess and monitor in GSLA.

C. Ethical Point

Mostly, the green computing practice focuses on the ecological, economical point but usually neglect human's interaction and ethical aspects [8]. The use of ethics in IT and ICT field covers many indicators such as *Satisfaction level, Intellectual Property Right, Reliability, Confidentiality, Security and Privacy, Gender/Salary/Productivity Information.* All of these indicators are usually subjective and

informative, thus making new GSLA assessment difficult. For example, *Customer Satisfaction Index (CSI)* could be used for evaluating satisfaction level of a customer through designing and analyzing survey. In addition, User satisfaction could be rated from 0 to 5, where 0 indicates worst level of satisfaction and 5 is the preferred level. Moreover, the ICT Company should analyze social responsibilities towards *Customers, Employee and Community* [8, 24].

Table IV gives the idea of these responsibilities as performance indicators with respect to ethics for greening SLA to achieve sustainability.

TABLE IV. GSLA PROPOSAL UNDER ETHICS PILLAR OF SUSTAINABILITY

Performance Indicator Name		Description	Unit
Satisfaction level [Customer, Employee, Community]		Whether the customer, employee and community are satisfied with; [usually defined by third party or community]	<i>CSI</i> Rating [25,26,27]
	al Property Right r, Employee, ity]	IPR means copyright, patents of user's data; no hacking; royalty etc. ;	YES/NO
User Reliability		Whether customer reliability preserved by the company ; reliability between employee and company;	Test based Rating
Confident	iality	Information should be kept confidentially and also available for customer, employee or for community;	Test based Rating
Security & Privacy	Authentication & Authorization Access Control & Privilege Management Data Geographic Data Integrity Transparency Physical Security Termination Management	Rules regarding security and privacy should clearly state and defined or not; usually it could be defined third party or government law.	High / Medium / Low OR Preferred/ Acceptable
Gender Balance Information (only industry oriented)		The information about gender balance in an organization;	YES/NO
Salary Balance Information (only industry oriented)		The salary balance of an organization in IT industry;	YES/NO

IV. DEFINING GSLA USING INFORMATIONAL MODEL

In the previous section, this research found most of the important performance indicators with respect to three pillars of sustainability and this will definitely help ICT and IT service providers to develop and design their existing GSLA more greener for achieving sustainability as well as making more profit in their businesses. However, ICT engineer would face some challenges to incorporate, manage and finding the relationship between all new performance indicators for GSLA under three pillars of sustainability in future. This GSLA research tries to help ICT engineers to define new GSLA using an informational model. The general global view of GSLA indicators with respect to three pillars are shown in Fig.3 and then the relationships, interdependencies and management complexity among the new indicators and existing indicators are depicted with discovering some important new entities under sustainability lens.

A. General Model of Future GSLA

To achieve sustainability, the proposed GSLA entity should aggregate and satisfy all three entities in general model-Ecology Pillar, Economy Pillar, Ethics Pillar. Now, it the matter of urgency that, to achieve sustainability the ICT industry need to identify more new parameters from user's perspective under this three pillar too. It is important to indicate that, the ICT Product Life Cycle must need to include at the first level of GSLA model as this entity have direct relationship to calculate existing ecological, economical and ethical indicators, such as carbon emission, energy consumption, recycling, energy cost etc. The ICT product life cycle and its relationships with sustainability pillars coexist while developing future GSLA. Therefore, ICT Product Life Cycle also needs to define as new entities for achieving sustainability in the industry. The whole life cycle of an ICT product consists of following entities, - manufacturing, transportation, usage and dismantling entities (Fig.2). All these entities should directly connect to GSLA entity to respect global analysis of proposed model. The total GHG emission, total energy consumption and total costing of energy could not be estimated without considering all these product life cycle entities. Additionally, an environmental closed-loop supply (ECLS) [28] chain would need to be added with the proposed relationships as currently ICT products remanufacturing are getting importance in the industry. The ECLS chain would be helpful to improve economic and environmental performance of every product [28]. The interaction between ICT product life cycle and GSLA are shown first (Fig.2) and then the general global model of future GSLA is proposed (Fig.3) using UML class diagram notation.

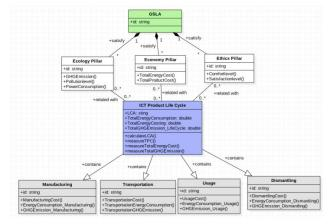


Fig. 2. Relationship between GSLA and ICT Product Life Cycle [4]

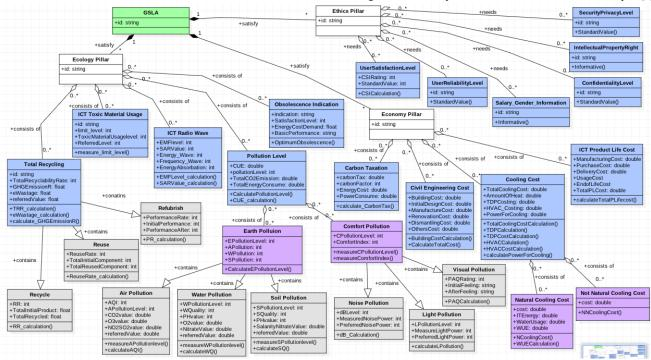


Fig. 3. General Model to define proposed GSLA

B. Discussion about the genral model of sustaianble GSLA

In the proposed model (Fig.3), the GSLA entity should aggregate and satisfy all three main entities of sustainability achievement- *Ecology Pillar*, *Economy Pillar*, and *Ethics Pillar*.

Ecology Pillar entity is consisting of following missing indicators from existing GSLA work, Total Recycling, ICT Toxic Material Usage, ICT Radio Wave, Pollution level and Obsolescence Indication. Total Recycling is a complex indicator and it could compose of three other sub metricsreuse, refurbish or recycling of an ICT product or equipment. However, for simplicity, it depicts as one entity in the proposed model. Moreover, Total Recycling entity might have direct relation with some already defined existing green indicators from, such as e-Wastage and Recycling (table I) under green computing domain. For example, recycling helps

to reduce global magnitude of e-waste as metals, plastics, glass and other materials could be recovered from ICT product through recycling procedure. In addition, eWastage entity has direct impact on existing carbon emission and energy consumption of green computing domain. Again, in the general model, Pollution level consists of two other subentities, - Earth Pollution, which have direct impact on environment and composed of three other entities (air, water and soil) and Comfort Pollution have direct relations with people's comfort (noise, light and visual pollution entity). Therefore, **Total Recycling** could be defined as new entities in the proposed GSLA. The main challenges to define this new Total Recycling entities is to gather all necessary information from other entities and monitoring their effect. Most of non-technical parameters under sustainability pillars in this entity need some laws and directives to derive exact information for the users. Again, Obsolescence Indication could be another entity in the ecological pillar of proposed GSLA. Obsolescence is relative information estimated from other useful existing criteria. It could be calculated from cost of energy, carbon/GHG emission, ICT product life cycle assessment and or pollution level. There is an interesting relation between obsolescence and people. Therefore, Obsolescence Indication entity has indirect relationship with Ethics Pillar entity in proposed GSLA model. There is also an interesting relationship between existing User Satisfaction indicator with this entity. For example, people often change their mobile phone frequently because it might become old fashioned to use it. However, there is still no available standard to define obsolescence indication. Obsolescence management of an ICT product could be defined according to some regulatory lever, education/training for user behaviors and recycling practice in the society. Next, the **Pollution** Level entity might take into account for future GSLA. There is an interesting relationship between Comfort Pollution subentities with Ethics pillar in proposed GSLA as ethical pollution is mostly concerned with people's comfort in their daily life. The Earth Pollution level entity consists of three other entities in general model, - Air, Water and Soil pollution and Air Pollution is directly responsible for GHG emission in the atmosphere. Air, water and soil pollution might have direct relations with Recycling, ICT Toxic Material Usages and ICT Radio Wave entity.

Economy Pillar entity for sustainable GSLA is composed of Carbon Taxation, Civil Engineering Cost, Cooling Cost and ICT Product Life Cost entities. Here, the cooling cost entity is an important indicator for data center and these costing could be estimated based on either natural cooling facility (water, air) or not natural cooling facility. Moreover, Cooling Cost entity need to evaluate and defined accurately with the help of existing indicators from Table I, such as TDP, HVAC Effectiveness, Cooling system efficiency etc. In the proposed model, *Cooling Cost* entity is actually consisting of two other sub-entities, - Natural Cooling Cost and Not Natural Cooling Cost. In addition, Natural Cooling Cost helps to derive existing WUE (table I) in the model as WUE indicator is the ratio between annual usage of water for cooling and the total energy used by IT equipment. In addition, Energy Cost might be defined as new entity under economic pillar for achieving sustainability. Energy Cost entity has direct relations with ICT *Product Life Cycle, Carbon Taxation etc.* The costing of energy depends on the types of energy sources used in the IT facility. Recently, there are two types of energy is considered, - renewable (solar, wind, tidal etc) and non-renewable (gas, natural gas, fuel etc) energy. However, different types of energy costing actually depend on different country's government policies, economic conditions, political culture, and industry growth etc.

Ethics Pillar entity could be the important parameter for sustainable GSLA development model as it has direct relationships and interactions with people and society. IT ethics needs following parameters to be associated in proposed model. User Satisfaction Level, Reliability Level. Confidentiality Level, Intellectual Property Right, Security Privacy Level, Salary and Gender Balance Information. Here, most of the parameters under ethics pillar are very much subjective and non-technical. Thus, it could be the most challenging part for ICT engineers to monitor, manage and assess these parameters in future. User Satisfaction Level could be measured and evaluated by using standard method of survey for specific services and then possible to calculate standard CSI [25,26] for that services. Security Privacy Level, Intellectual Property Right could be monitored by third party using government defined rules and regulation. Third party could monitor and update information periodically regarding User Reliability Level, Confidentiality Level, Salary Gender Information in future GSLA. In the model, salary and gender balance information are shown in one entity for simplicity and they might carry same type of informative attributes. Moreover, still there is no standard authority or third party to evaluate these ethical parameters. The ICT companies should also analyze their social responsibilities towards their customers, employee and community through developing IT Ethics program and guideline.

C. Identification of new entities for future GSLA

Fig.3 shows the general view of proposed new GSLA definition and now the complexity of managing future GSLA discussed briefly in previous sub-section. In future, this research could elaborate the sustainability achievement in the IT and ICT industry by taking all important entities from the discussion of general model. These newly identified entities might have direct and indirect relationships and different level of effects with some existing and new green performance indicators. Therefore, this research identifies following central entities for sustainable future GSLA, - ICT Product Life Cycle, Total Recycling, Obsolescence Indication, Pollution level, GHG Emission, Energy Consumption, and Energy Cost. Among these, GHG Emission, Energy Consumption and Energy Cost are already defined entities in exiting GSLA work under green computing practice in the industry. All these newly identified entities would cover all the dependencies and respect all other existing and new indicators under three pillars of sustainability (Fig.1).

	Relationships		
Central Entity	Direct	Indirect Important Effects	Indirect Small Effects
Total Recycling	ICT Product Life; eWastage; Earth Pollution; Energy Consumption; GHG Emission; Energy Cost; Dismantling;	ICT Radio Wave; ICT Toxic Material Usage; Manufacturing	Comfort Pollution
Obsolescence Indication	ICT Product Life; ICT Performance; ICT Product Cost;	Pollution Level; Energy Consumption; GHG Emission	Ethics Pillar
GHG Emission	Total Recycling; Air Pollution; Carbon Taxation; Dismantling; Energy Consumption;	Obsolescence Indication; ICT Toxic Material Usage	Comfort Pollution
Energy Consumption	Total Recycling; ICT Product Life; ICT Product Cost; Energy Cost; Carbon Taxation; GHG Emission; ICT Radio Wave.	Obsolescence Indication; Cooling Cost	Building Cost
Pollution Level	ICT Product Life; Total Recycling; Energy Consumption; GHG Emission.	ICT Toxic Material; ICT Radio Wave; Obsolescence Indication	Ethics Pillar
ICT Product Life	Energy Consumption; GHG Emission; Pollution Level; Total Recycling; Energy Cost;	Obsolescence Indication;	ICT Product Cost;
Energy Cost	ICT Product Life; ICT Product Cost; Carbon Taxation; Energy Consumption.	Cooling Cost; Building Cost	Total Recycling.

TABLE V. RELATIONSHIPS BETWEEN NEW AND EXISTING PARAMETERS FOR SUSTAINABLE GSLA

Relationships

V. CONCLUSION

This sustainable GSLA research discovers most of the recent day green indicators and their measurable unit (Table I) from various cloud service providers and as well as from some data centers. In addition, it discovers today's concerns are mainly on energy issues and productivity under greening lens. Missing performance indicators and their influences on GSLA with respect to 3Es are discussed and also identified in this research. Table II to Table IV lists all new proposed performance indicators and their measurable units for developing a new sustainable GSLA. Thus incorporating all new and existing indicators for future GSLA might be difficult and cumbersome work for the ICT engineers. The management complexity of all identified indicators in future sustainable GSLA would be the most challenging task. Therefore, the definition of GSLA section thus proposes an informational model to help ICT engineers to understand the interactions and important effects of various performance

indicators. The informational model also helps to design a new sustainable GSLA and to derive new parameters under sustainability lens. Therefore, it could use a guideline for the ICT engineers in future. Still some challenges exist for designing sustainable GSLA research such as, some performance indicators need to be defined accurately which has association with other indicators; most of the subjective, qualitative indicators related with ethics issue need standardization or governed and authorized by proper laws and directives. The standardization of green indicators is one of the main issues as mentioned by ITU-T report (2012). Also, further research is necessary on monitoring and evaluating the indicators for a viable sustainable GSLA in the industry. The next steps of this research is to design all newly identified entities from the global model and finds out the evaluation procedure of this new sustainable GSLA.

ACKNOWLEDGMENT

The authors would like to show their gratitude and thanks to PERCCOM program (European Union) for giving the idea of SLA research. Part of this work published in IJACSA, Vol.6. No.12, 2015 and this is an extension of previous work.

REFERENCES

- R. Buyya, J. Broberg, and A. Goscinsk, "Cloud Computing: Principles and Paradigm," A John Wiley & Sons, Inc. Publication, ISBN: 978-0-470-88799-8, February 2011.
- [2] SLA@SOI, Source: http://sla-at-soi.eu/, retrieved on April 2015.
- [3] L. Wu, and R. Buyya, "Service Level Agreement (SLA) in Utility Computing Systems," Performance and Dependability in Service Computing: Concepts, Techniques and Research Directions, V. Cardellini et. al. (eds), ISBN: 978-1-60-960794-4, IGI Global, Hershey, PA, USA, July 2011, pp.1-25.
- [4] I. Ahmed, H. Okumura, and K. Arai, "Analysis on existing Basic SLAs and green SLAs to define new sustainable Green SLA", International Journal of Advanced Computer Science and Applications, Vol.6, No. 12, December 2015, pp. 100-108.
- [5] J. Mankoff, R. Kravets, and E. Blevis, "Some Computer Science Issues in Creating a Sustainable World," Computer, Vol. 41, No. 8, 2008.
- [6] SMART 2020 Report, "Enabling the low carbon economy in the information age," The Climate Group, GeSI, 2008.
- [7] Z. S. Andreopoulou, "Green Informatics: ICT for Green and Sustainability," Journal of Agriculture Informatics (EIFTA), Vol. 3, No. 2, 2012.
- [8] E. Rondeau, F. Lepage, J. P. Georges, and G. Morel, "Measurements and Sustainability," Chapter 3, Green Information Technology, 1st Edition, A Sustainable Approach, Dastbaz & Pattinson & Akhgar, ISBN: 9780128013793, Elsevier Book, 304 pages, March 2015.
- [9] D. Jiang, X. Zhengzheng, and L.V Zhihan, "A multicast delivery approach with minimum energy consumption for wireless multihop networks" Journal of telecommunication Systems, 2015, pp. 1-12.
- [10] D. Jiang, X. Ying, Y. Han Y, and L.V Zhihan, "Collaborative multi-hop routing in cognitive wireless networks" Journal of Wireless Personal Communications, 2015, pp. 1-23.
- [11] N. Drouant, E. Rondeau, J. P. Georges, and F. Lepage, "Designing green network architectures using the Ten Commandments for a mature ecosystem," Computer Communications, Vol. 42, April 2014, pp. 38-46.
- [12] White Paper, "The Dangerous Chemical in Electronic Products," Toxic Tech, Source: http://www.greenpeace.org/usa/PageFiles/58525/toxictech-chemicals-in-elec.pdf, Greenpeace, Retrieved on March 2015.
- [13] A. Chen, K. N. Dietrich, X. Huo, and S.-M. Ho, "Development Neurotoxicants in E-Waste: An Emerging Health Concern," Environmental Health Perspectives, Vol.119, No.4, April 2011.

- [14] M. Dastbaz, C. Pattinson, and B. Akhgar, "Green Information Technology: A Sustainable Approach," ISBN: 9780128013793, Elsevier Book, 348 pages, March 2015.
- [15] C. Tuppen, "Circularity and the ICT Sector," Advancing Sustainability LLP @ Ellen MacArthur Foundation, United Kingdom, September 2013.
- [16] P. Sandborn, "Software Obsolescence- Complicating the Part and Technology Obsolescence Management Problem," IEEE Transaction on Components and Packaging Technologies, Vol.30, No.4, December 2007, pp. 886-888.
- [17] White paper, "EMF and RF safety Levels- A comparative Guide," ScanTech Report, Source: www.scantech7.com, 214.912.4691, Australia, March 2015.
- [18] M. Kassner, "Data Center may be hazardous to your hearing," Online Article of Tech Republic U.S, February 2014.
- [19] P. Zhang, "Theorizing the Relationship between Affect and Aesthetics in ICT Design and Use Context," International Conference on Information Resource Management, Dubai, UAE, May 2009.
- [20] T. R. Akinbinu, and Y. J. Mashalla, "Impact of Computer Technology on Health: Computer Vision Syndrome," Journal of Medical Practice and Review, Vol. 5 (3), November 2014, pp. 20-30.
- [21] L. H. Goulder, and A. R. Schien, "Carbon Taxes versus Cap and Trade: a critical review," Journal of Climate Change Economics, Vol. 4, No. 3 (2013), November 2013.
- [22] R. Repetto, "White paper: Cap and Trade is Better Climate Policy than a Carbon Tax," United Nations Foundation, May 2013.
- [23] A. S. Williams, "Life Cycle Analysis: A Step by Step Approach," ISTC Reports, Illinois Sustainable Technology Center, Urbana Champaign, USA, December 2009.
- [24] M. B. Uddin, M. R. Hassan, and Kazi M. Tarique, "Three Dimensional Aspects of Corporate Social Responsibility," Daffodil Intenational University Journal of Business and Economics, Bangladesh, Vol.3,

No.1, January 2008.

- [25] Presentation on Customer Satisfaction Index (CSI), Institute for Choice, University of South Australia, January 2014.
- [26] B. Angelova, and J.Zekiri, "Measuring Customer Satisfaction with Service Quality Using American Customer Satisfaction Model (ACSI Model)," International Journal of Academic Research in Business and Social Sciences, Vol.1, No.3, October 2011.
- [27] E. Ciavolino, and J. J. Dahlgaard, "ECSI- Customer Satisfaction Modelling and Analysis: A Case Study," Journal of Total Quality & Business Excellence, Vol. 18, Issue. 5, July 2007, pp. 545-554.
- [28] M. A. Ruimin, Y. A. O Lifei, J. I. N Maozhu, R. E. N Peiyu, and L. V Zhihan, "Robust environmental closed-loop supply chain design under uncertainty" Journal of Chaos, Solitons & Fractals, Elesevier, November 2015.

AUTHORS PROFILE

Kohei Arai, He received BS, MS and PhD degrees in 1972, 1974 and 1982, respectively. He was with The Institute for Industrial Science and Technology of the University of Tokyo from April 1974 to December 1978 also was with National Space Development Agency of Japan from January, 1979 to March, 1990. During from 1985 to 1987, he was with Canada Centre for Remote Sensing as a Post Doctoral Fellow of National Science and Engineering Research Council of Canada. He moved to Saga University as a Professor in Department of Information Science on April 1990. He was a councilor for the Aeronautics and Space related to the Technology Committee of the Ministry of Science and Technology during from 1998 to 2000. He was a councilor of Saga University for 2002 and 2003. He also was an executive councilor for the Remote Sensing Society of Japan for 2003 to 2005. He is an Adjunct Professor of University of Arizona, USA since 1998. He also is Vice Chairman of the Commission "A" of ICSU/COSPAR since 2008. He wrote 33 books and published 510 journal papers. He is now Editor-in-Chief of IJACSA and IJISA.